



glasstec shower doors

CENTURY

www.centurybathworks.com

glasstec shower doors GAPW / GG / GW / GGP / GGPW



CENTUR







en Jun Bothworks

GLASSTEC

America's finest handcrafted, frameless tub and shower enclosures give your bathroom a look of elegance. Glasstec enclosures are sleek, clean and unrestricted with emphasis placed on quality construction. Unlimited options ensure a truly personalized bathroom. Choose the nonheader, header, or slider system that best fits your application and style.

Non-Header Systems

• GPW (solid brass) /GAPW (aluminum) wall mounted pivot hinge system out swing only.

• GGP (glass to glass) and GGPW (wall mount) pivot hinges are made from solid brass and provide the flexibility of a dual-swing door.

• GG solid brass glass-to-glass dual-swing hinges allow you to mount a door to a fixed panel which runs 180° inline. Panel(s) can run full height or can be cut down with use of channels or clips.

• GW solid brass wall mount hinges provide dual-swing flexibility.



glasstec shower doors GP / GAP

aluminum header system

64





GLASSTEC HYBRID

Combination frameless door and framed panels with solid brass hinges and hardware. Offer a striking blend of engineering, innovation and design in shower doors and tub enclosures.





CENTURY

www.centurybathworks.com


top rolling heavy glass sliding enclosure steam vent options









Utilized in floor to ceiling models, our vent styles provide you with multiple options when accommodating any steam unit. Designed for easy mobility, Century steam vents are perfect for your custom shower enclosure.



GCGWV - Glass to Wall Vent



GCWWV - Wall to Wall Vent



GCEV - Edge Vent

Spray Panels

Century's Hinged Spray Panel is designed for use in tub/shower applications where a full enclosure is not desired. Standard spray panels are 30" x 60" and available for immediate delivery. Custom sizes are available upon request.



GPV - Pivot Vent



GCIV - Interior Vent



GCGGV - Glass to Glass Vent



CENTURY

GWS-100 Hinged Spray Panel Polished Brass, 3/8" Clear Glass Radius Corner 1 1/4" Pull Knob

hinges / clips, robe hooks, handles & bars



GG Hinge (Non-Header System)



GW Hinge (Non-Header System)



GGP Hinge



GW Polaris Soft Close



GP / GAP Hinge (Header System)



stationary clip



GAPW (Non-Header System)



90° through the glass corner clip

CENTUR



GG Polaris Soft Close



90° top corner clip



coda robe hook polished nickel finish



counterpoint robe hook brushed nickel finish



symphony robe hook polished chrome finish




aria robe hook silver anodized finish





decorative finishes glass options








The optional Diamon-Fusion treatment helps protect the glass from the build up of soap scum and hard water deposits and reduces cleaning time by 50%. When added during manufacturing, a vapor mist fills the natural microscopic peaks and valleys in the glass with a ultra thin optically clear durable material making it easier to clean. Simply wipe down with a washcloth or squeegee after showering.



Customers ask for ShowerGuard glass by name because it's the first and best permanent protective shower glass on the market. Wipe-on, spray-on alternatives may need to be periodically re-applied after use. Only ShowerGuard glass is guaranteed for a lifetime. Offered on 3/8' glass only.





Century Bathworks, Inc. 250 Lackawanna Avenue Woodland Park, NJ 07424 Phone: 973-785-4290 • 800-524-2578 Fax: 973-785-0777 www.centurybathworks.com